



# ASSESSMENT REPORT 2019

# ThomasLloyd Group



#### INTRODUCTION

The Assessment report is designed to provide feedback to signatories to support ongoing learning and development.

A brief description of the each section of this report and how it should be interpreted is provided below. The high-level assessment methodology can be found here and a companion document explaining the assessment of each indicator can be found here

## **ORGANISATIONAL OVERVIEW**

This section provides an overview of the main characteristics of your organisation. This determined which modules and indicators you reported on and determines your peer groups.

## **SUMMARY SCORECARD**

This section provides an overview of your aggregate score for each module and the median score. These bands range from 'A+' (top band) to 'E' (lowest band).

#### ASSESSMENT BY MODULE

For each module you reported on, you will see a section that shows your:

- Year-on-year performance
- Indicator scorecard
- · Section scores
- · Comparison to peer groups

# **PUBLISHING IN THE DATA PORTAL**

Assessment Reports and private Transparency Reports are confidential and only accessible to the reporting signatory on the Data Portal.

However, the Data Portal does facilitate signatories to share these reports bilaterally with other signatories.

To request access, use the "Find A Report" tab to search, and click "Request access". To check pending requests on your own reports, go to "Settings and Requests" tab. Your nominated Data Portal Contact can approve or decline requests.

# **PUBLICATION GUIDELINES**

It is permitted to publish your Assessment Report outside of the Data Portal, however you must take every care not to represent scores out of context, and include access to or references to: the PRI assessment methodology; your full Assessment Report (if only a section is published); and your Transparency Report.

Assessment Reports are the intellectual property of PRI. Third party organisations who have accessed assessment reports outside of the Data Portal and intend to use assessment reports require the prior written consent of PRI (other than for internal use or research or for the sole benefit of the organisation whose report this refers to.

In no case, can this report or any content of it be sold to other parties.

# **PRI DISCLAIMER**

This document is based on information reported directly by signatories. Moreover, the underlying information has not been audited by the PRI or any other party acting on its behalf. While every effort has been made to produce a fair representation of performance, no representations or warranties are made as to the accuracy of the information presented, and no responsibility or liability can be accepted for damage caused by use of or reliance on the information contained within this report.

## YEAR ON YEAR PERFORMANCE

These charts show the trend in your module band over the last three years, and also shows the trend across the average of all reporting signatories.

#### INDICATOR SCORECARD

Your indicator scorecard summarises the scores you achieved for each assessed indicator within each module.

These will range from zero stars to three stars. It also provides basic information about the performance of your organisation compared with other signatories that responded to that indicator. The number of stars determines your overall module score. Please refer to the assessment methodology summary for additional information about how these scores are calculated.

#### PEER COMPARISON

Your total aggregated performance band for each module will be compared against your peer groups in a series of distribution charts.

# **Organisational Overview**


This section provides an overview of your organisation. These characteristics are used to define your peer groups.

	, , , , ,	
MAIN CHARACTERISTICS		
Name	ThomasLloyd Group	
Signatory Category	Investment Manager	
Signatory Type	Fund management	
Size	US\$ 0.1 - 0.99 billion AUM	
Signed PRI Initiative	2016	
Region	Europe	
Country	United Kingdom	
Disclosure of Voluntary Indicators	0% from 21 Voluntary indicators	

YOUR ORGANISATION'S ASSETS UNDER MANAGEMENT (AUM)†					
Asset Class	Internally Managed	Externally Managed			
Listed equity	0	0			
Fixed income	0	0			
Private equity	0	0			
Property	0	0			
Infrastructure	>50%	0			
Commodities	0	0			
Hedge funds	0	0			
Forestry	0	0			
Farmland	0	0			
Inclusive finance	0	0			
Cash	<10%	0			
Other 1	0	0			
Other 2	0	0			

 $<sup>\</sup>uparrow$  Asset classes were aggregated to four ranges: 0%; <10%; 10-50% and >50%

# **Summary Scorecard**



# **Strategy And Governance**

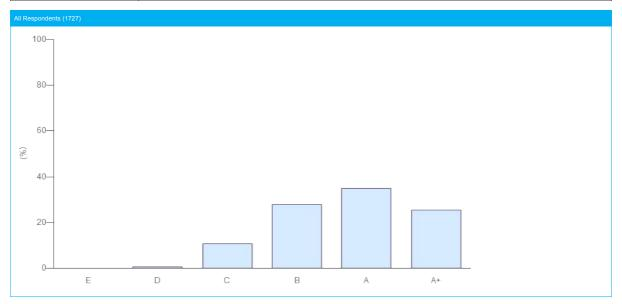
# Indicator Scorecard

Module	Strategy and Governance
Total Score	21 ★ (out of a maximum 30 ★ from 10 indicators). Your score includes 3 additionally assessed indicators and the additional part of your score was calculated from SG 11, CM 01.
Band	В

SECTION	INDICATOR			MEDIAN	YOUR	CHANGE AGAINST
SECTION	NUMBER	TYPE	TOPIC	PEER SCORE (# PEERS)	SCORE	LAST YEAR
	SG 01	CORE	RI Policy and coverage	<b>★★★</b> (1728)	***	_
RI Policy	SG 02	CORE	Publicly available RI policy or guidance documents	<b>★★☆</b> (1728)	***	_
	SG 03	CORE	Conflicts of interest	<b>★★★</b> (1728)	***	_
Objective & Strategies	SG 05	CORE	RI goals and objectives	<b>★★★</b> (1728)	***	_
	SG 07	CORE	RI roles and responsibilities	<b>★★★</b> (1728)	***	_
Governance & Human Resources	SG 08a	ADDITIONAL	RI in performance management & rewards	<b>★★★</b> (1728)	***	_
	SG 08b	ADDITIONAL	RI in personal development / training	★★☆ (1728)	***	_
	SG 09	CORE	Collaborative organisations / initiatives	★★☆ (1728)	***	_
Promoting RI	SG 10	CORE	Promoting RI independently	<b>★★★</b> (1728)	***	_
	SG 11	ADDITIONAL	Dialogue with public policy makers or standard setters	<b>☆☆☆</b> (1728)	***	_
ESG Issues In Asset Allocation	SG 14	ADDITIONAL	Investment risks and opportunity	<b>★★★</b> (1728)	***	_
Assurance of Responses	CM 01	ADDITIONAL	Assurance, verification, or review	★★☆ (1728)	***	_

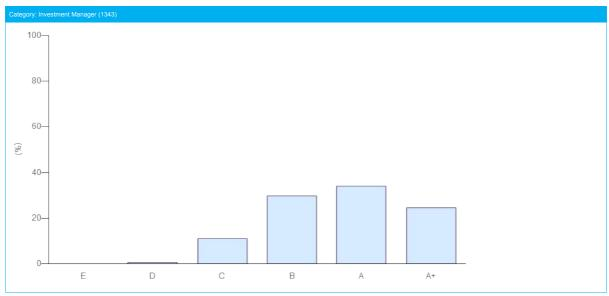
Your Strategy and Governance module score has been compared to relevant peer groups in a series of distribution charts below.

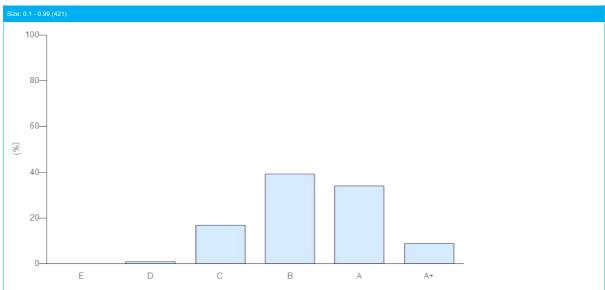
Module	STRATEGY AND GOVERNANCE
Band	В



Your Strategy and Governance module score has been compared to relevant peer groups in a series of distribution charts below.

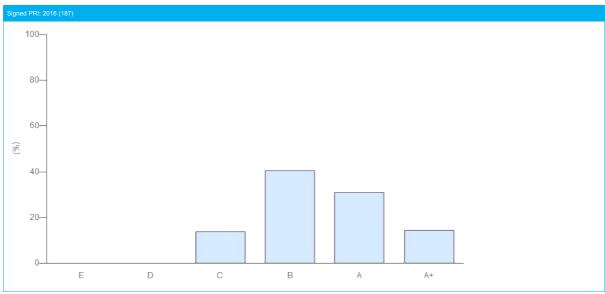
Module	STRATEGY AND GOVERNANCE
Band	В

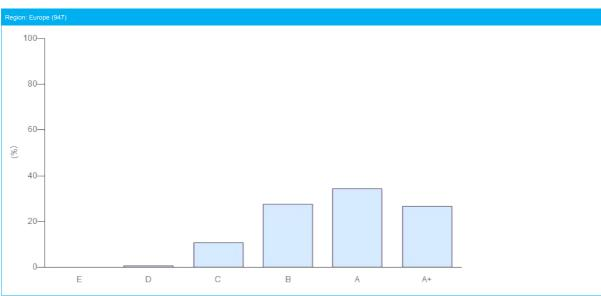




Your Strategy and Governance module score has been compared to relevant peer groups in a series of distribution charts below.

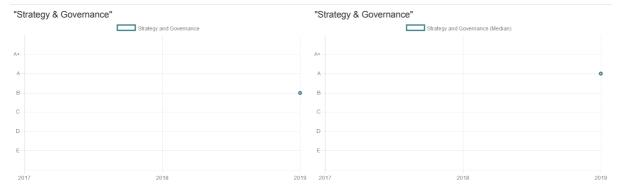
Module	STRATEGY AND GOVERNANCE
Band	В





# Your Company Year-On-Year Performance

# Average Year-On-Year Trends



# **DIRECT - INFRASTRUCTURE**

# **Indicator Scorecard**

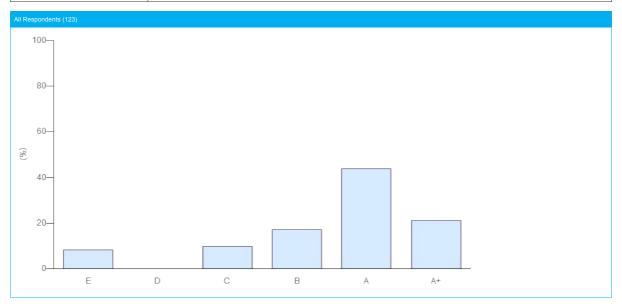
This module looks at responsible investment implementation during fundraising, pre-investment processes (i.e. initial screening, due diligence and investment decision-making processes that your organisation has in place for new infrastructure investments) and post-investment processes (i.e. consideration of ESG issues in infrastructure investment monitoring and implementation processes).

Module	INFRASTRUCTURE
Total Score	29 ★ (out of a maximum 30 ★ from 10 indicators). Your score includes 3 additionally assessed indicators and the additional part of your score was calculated from INF 08, INF 13, INF 16.
Band	A+

	INDICATOR			MEDIAN	YOUR	CHANGE
SECTION	NUMBER	TYPE	TOPIC	PEER SCORE (# PEERS)	SCORE	AGAINST LAST YEAR
OVERVIEW	INF 02	CORE	Responsible investment policy for infrastructure	<b>★★★</b> (123)	***	_
FUNDRAISING OF INFRASTRUCTURE	INF 03	CORE	Fund placement documents and RI	*** (99)	***	_
FUNDS	INF 04	ADDITIONAL	Formal commitments to RI	<b>★★☆</b> (93)	***	_
	INF 07	CORE	ESG issues in investment selection process	<b>★★★</b> (123)	***	_
PRE-INVESTMENT (SELECTION)	INF 08	ADDITIONAL	Types of ESG information considered in investment selection	<b>★★★</b> (123)	***	_
	INF 09	ADDITIONAL	ESG issues impact in selection process	*** (121)	***	_
	INF 10a	CORE	ESG issues in selection of third- party operators	<b>★★★</b> (55)	N/A	_
SELECTION, APPOINTMENT AND MONITORING OF THIRD-PARTY OPERATORS	INF 10b	CORE	ESG issues in appointment of third-party operators	<b>★★★</b> (55)	N/A	_
	INF 10c	CORE	ESG issues in monitoring of third-party operators	<b>★★★</b> (55)	N/A	_
	INF 12	CORE	Proportion of assets with ESG performance targets	<b>★★★</b> (123)	***	_
	INF 13	ADDITIONAL	Proportion of portfolio companies with ESG/sustainability policy	*** (123)	***	_
POST-INVESTMENT (MONITORING AND ACTIVE OWNERSHIP)	INF 15	CORE	Proportion of maintenance projects where ESG issues were considered	*** (108)	***	_
	INF 16	ADDITIONAL	Proportion of stakeholders that were engaged with on ESG issues	*** (123)	***	_
	INF 17	ADDITIONAL	ESG issues affected financial/ESG performance	<b>★★☆</b> (123)	***	_
COMMUNICATION	SG 19a	CORE	Disclosure of approach to public	*** (123)	***	_
COMMUNICATION	SG 19b	CORE	Disclosure of approach to clients/beneficiaries	*** (123)	***	_

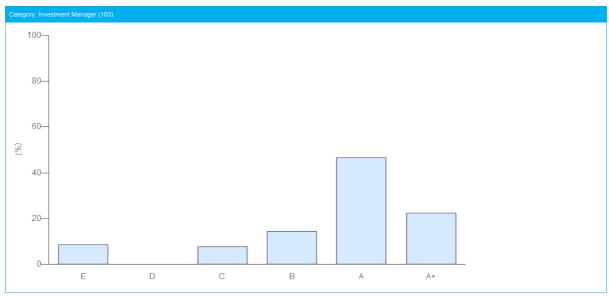
Your Direct - Infrastructure module score has been compared to relevant peer groups in a series of distribution charts below.

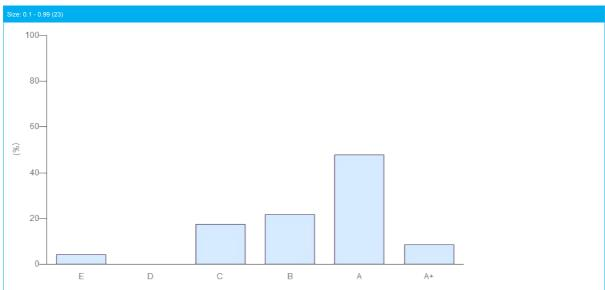
Module	DIRECT - INFRASTRUCTURE
Band	A+



Your Direct - Infrastructure module score has been compared to relevant peer groups in a series of distribution charts below.

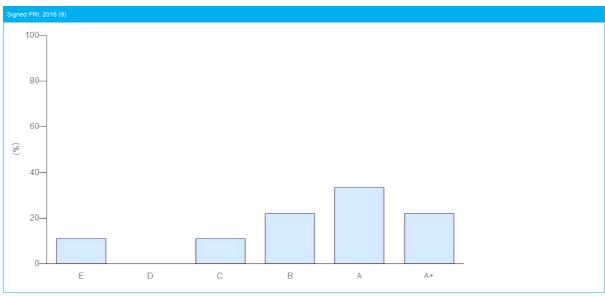
Module	DIRECT - INFRASTRUCTURE
Band	A+

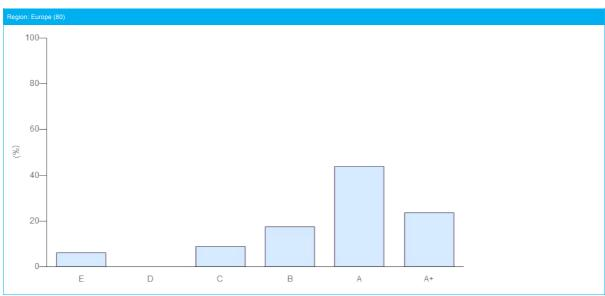




Your Direct - Infrastructure module score has been compared to relevant peer groups in a series of distribution charts below.

Module	DIRECT - INFRASTRUCTURE
Band	A+





# Your Company Year-On-Year Performance

# Average Year-On-Year Trends

